2022-2023



CROWLEY INDEPENDENT SCHOOL DISTRICT

J.A. Hargrave Elementary Quality Report Comprehensive Accountability System

Metrics that Matter to our Community



ACADEMICS

3RD GRADE MATH

Approaches Meets

Masters

22% 55% 80%

5TH GRADE READING (Board Goal)

Masters Approaches Meets

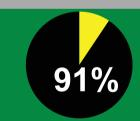
70% 47% 21%

TEA Rating:TBD Baseline Year 2023

Positive Student BEHAVIOR



├(Board Goal) % of students with no suspensions



Student DISCIPLINE

Discipline Incidents



29 oss 23

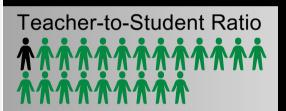
In-school suspension Out-of-school suspension

Student ENROLLMENT



TEACHER Information





STUDENT SUPPORTS 3


SOCIAL EMOTIONAL LEARNING SUPPORTS Counselors **SEL Specialists** Interventionists

AFTER SCHOOL PROGRAMS	
21st Century (ACE)	\
Clayton Youth Enrichment	
Tutorials	\checkmark

Teacher Tenure

Attendance PERCENTAGE

33 TEACHERS ON CAMPUS



Parent and Student **ENGAGEMENT OPPORTUNITIES** PARENT INVOLVEMENT 5

PTA • CPOC • All Pro Dad

STUDENT CLUBS

- GWP (Girls With Pearls)
- · Mariachi Band
- STEM Club

Campus COMMUNICATION



3







2022-2023

CROWLEY INDEPENDENT SCHOOL DISTRICT

J.A. Hargrave Elementary Quality Report

Comprehensive Accountability System



Crowley ISD School Board

Our aspiration in Crowley ISD is to ensure that all students have access to a GREAT SCHOOL and are provided excellent educational experiences so that they achieve their full potential. When our students graduate from Crowley ISD, they will leave with more than a diploma. They will leave with choices and opportunities. We designed this School Quality Report (SQR) to highlight metrics that matter and to share with our community the areas of progress, the areas of opportunity, and the comprehensive quality of each school in Crowley ISD. This SQR is our effort to increase transparency by synthesizing the quantitative metrics with qualitative parent voices to provide a complete assessment of school quality.

"Thank you, Hargrave, for helping both my son and me this year."

Shaniqua, J.A. Hargrave Parent

Mrs. Norflis has done a phenomenal job at welcoming the kids back to school and using positive music to welcome them and motivate them in the mornings. In my opinion she has been the absolute best and most engaging elementary school principal we have ever encountered, and we have encountered plenty of principals (having raised 3 adult sons ... all of which are now college degreed). We are currently raising two younger kiddos who attend J.A. Hargrave ... (I have 5 total ... 3 adult sons and two elementary kiddos now) I told Mrs. Norflis at the start of the school year how much we appreciate her and are happy to have her present each and every school year. We love J.A. Hargrave

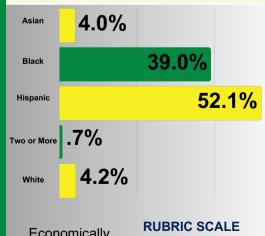
Both my grandson and daughter are excited every day to come to school at Hargrave, because they always feel welcome.

Milton, J.A. Hargrave Parent

Keisha, J.A. Hargrave Parent

Visit http://crowleyisdtx.org for more details regarding our rubric.

CAMPUS DEMOGRAPHICS



Economically DISADVANTAGED 82.29%

A CONTRACTOR OF THE CONTRACTOR











SCHOOL ENVIRONMENT

立て三

GRADED ON 2022-2023 DATA

CROWLEY INDEPENDENT SCHOOL DISTRICT

Crowley ISD Quality Report

Comprehensive Accountability System Rubric

Metrics that Matter to our Community

RUBRIC SCALE

- **NEEDS ATTENTION**
- **AVERAGE**
- GOOD
- **EXCEPTIONAL**
- **GREAT**

DISTRICT ASSIGNED SCHOOL QUALITY RATING

- F
- **2** D

- **6** A

POSITIVE STUDENT BEHAVIOR

ELEMENTARY

- 1 85 or less
- **2** 86-89
- **3** 90-91
- 92-94
- **6** 95 or greater

SECONDARY

- 69%
- **2** 70-73%
- **3** 74-84%
- **4** 85-91%
- 5 92% or greater

FINANCE FUND BALANCE

- Less than 9%
- 2 10-14%
- **3** 14-17%
- **4** 18-19%
- **5** 20%

TEACHER INFORMATION

Total # of 5 plus year teachers divided by the total # of teachers to get the percentage

- 10-19%
- **20-38%**
- 339-48%
- **4** 59-49%
- 60% or greater

STUDENT SUPPORTS

ELEMENTARY

- **1** 1 out of 6
- 2 out of 6
- 3 out of 6
- 4 out of 6
- **5** 5 out of 6

SECONDARY

- 2 or less
- 3 out of 6
- **5** 4 out of 5

PARENT AND STUDENT ENGAGEMENT OPPORTUNITIES

Parent Involvement

- 1) 0
- 5 2 or more
- **2** 1

Student Clubs

0

1

- 🕟 5 or more
- **3** 3-4

GRADUATION RATE

- 89% or less
- 2 89-90%
- 90-92%
- 93-94%
- 95% or greater

College, Career and Military Readiness (CCMR)

- 60-70%
- 71-80%
- **81-90%**
- **4** 91-94%
- 95% or greater

ATTENDANCE PERCENTAGE

ELEMENTARY

- 85% or less
- 2 86-89%
- **90-92%**
- **93-94**%
- **95%** or greater

SECONDARY

- 69%
- 70-73%
- 74-84%
- 85-91%
- 92% or greater

REFER TO SECONDARY **RATINGS FOR DISTRICT**

Visit http://crowleyisdtx.org for more details